Purpose Built Communities Revitalizing Neighborhoods to Break the Cycle of Poverty

Thursday, June 25, 2015



Purpose Built Communities is working to break the cycle of poverty

Our holistic
approach uses East
Lake as a basis for a
model that has proven
results






Neighborhood
Transformation
that is both place
based and people
centered



East Lake Meadows - 1995











East Lake Meadows - 1995

Safety

- 18x national crime rate
- 90% of families victims of a felony each year
- \$35 million a year drug trade

Housing

- 100% public housing
- 1400 residents in 650 apartments
- 40% of units unlivable

Employment

- 13% employment
- 59% of adults on welfare
- Median income of \sim \$4,500

Education

- One of lowest performing schools in Georgia
- 5% of 5th graders meet state math standards
- 30% graduation rate



Villages of East Lake - Present

Safety

- 73% reduction in crime
- 90% lower violent crime

Housing

- High-quality, privately managed housing
- Mixed-income (50% public housing, 50% market rate)
- 1400 residents in 542 apartments

Employment

- 75% employment in public housing, remainder in job training, elderly or disabled
- Median income of ~ \$20k in working public housing households

Education

- \sim 1700 in Pre-K through 11th
- 98% meet or exceed state standards
- A top performing school in Atlanta and the state



The East Lake transformation gave rise to a replicable model





Purpose Built is working to transform neighborhoods across the country



Representative Sample of Conversations Underway

- A. Miami, FL
- B. Orlando, FL
- C. Athens, GA
- D. Salisbury, NC
- E. Wilmington, DE

F. Philadelphia, PA

Cleveland, OH

- G. Newark, NJ
- H. Memphis, TN

- J. Detroit, MI
- K. Austin, TX

Tulsa, OK

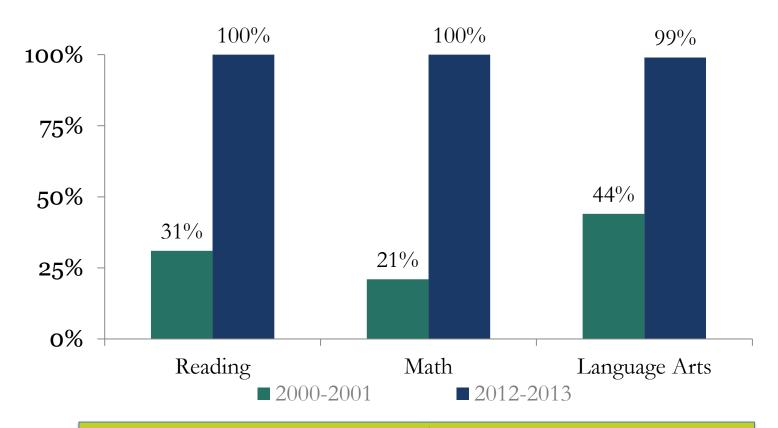
L. Dallas, TX

- N. Kansas City, MO
- O. Salt Lake County, UT
- P. Sacramento, CA
 - Q. Honolulu, HI



Drew students have shown tremendous improvement.


Percentage of Drew 4th graders who meet or exceed standards (2013)



Drew moved from being the **69**th **ranked** school (last place in 2000-01) in the APS system to one of the state's top ranked schools.



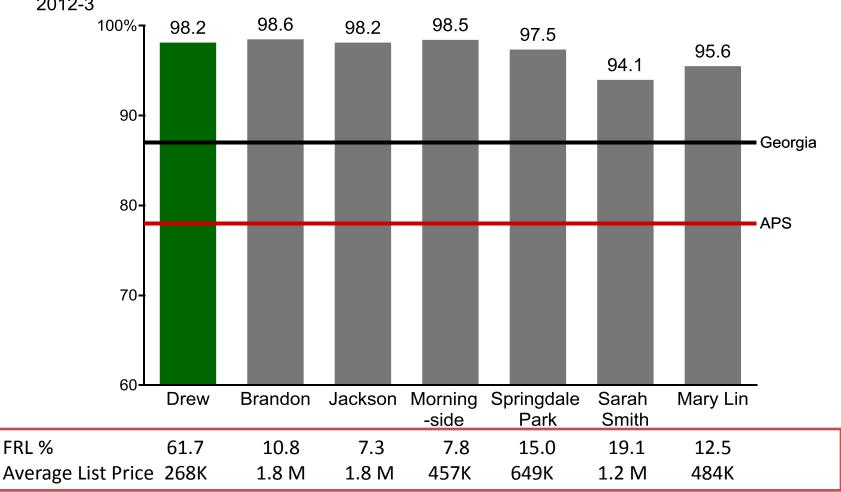
Drew's improvement over time has been consistent, slow and steady.



Since 2010, Drew's CRCT performance across all subjects has reached and maintained the highest levels.

Drew students perform on par with the highest achieving schools in Atlanta.

% Meets or Exceeds on the CRCT Elementary school (grades 3-5), all subjects 2012-3

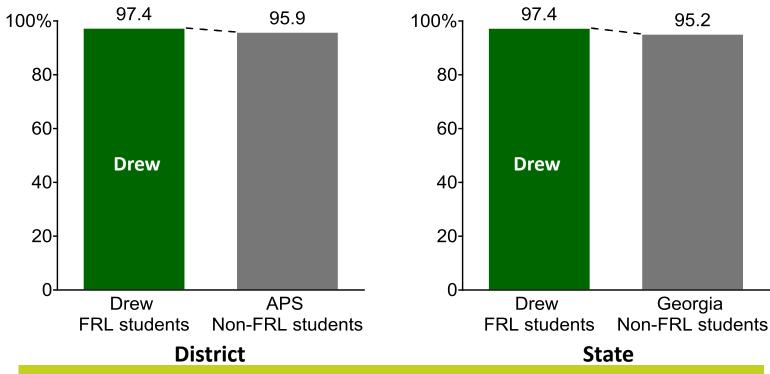




FRL %

Drew's FRL students outperform APS and the state's non-FRL students, effectively eliminating the achievement gap

% Meets or Exceeds on the CRCT Elementary School (grades 3-5)all subjects, 2012-3



Drew is one of only 67 schools of the 1712 schools in Georgia with available CRCT data for which **FRL students outperformed the state non-FRL average**

